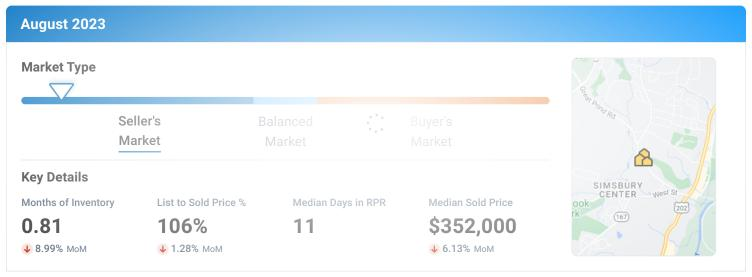
# SMART Simsbury, Connecticut

#### **Market Trends**

Property Type: SF + Condo/TH/Apt



Realtors Property Resource®, LLC Source: Listings

#### **Median Estimated Property Value**

September 2023

Median Estimated Value

\$477,640

**Last Month Change** 

+0%

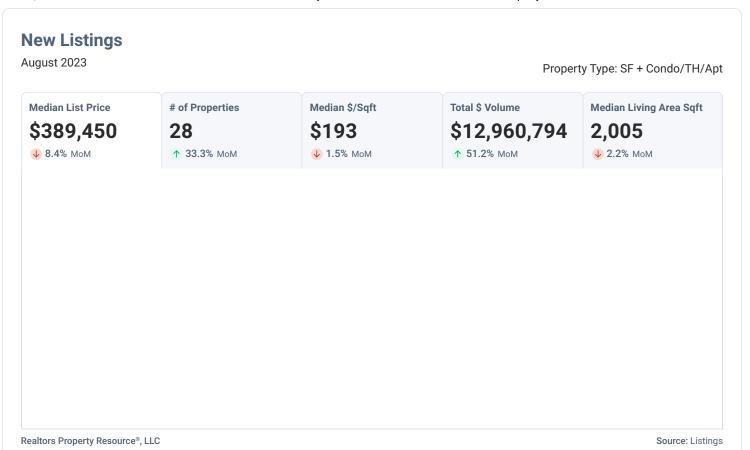
12 Month Change

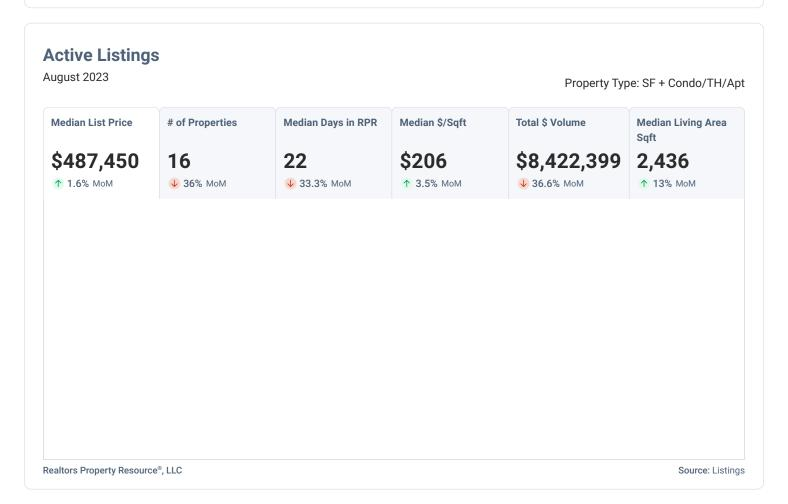
Property Type: SF + Condo/TH/Apt

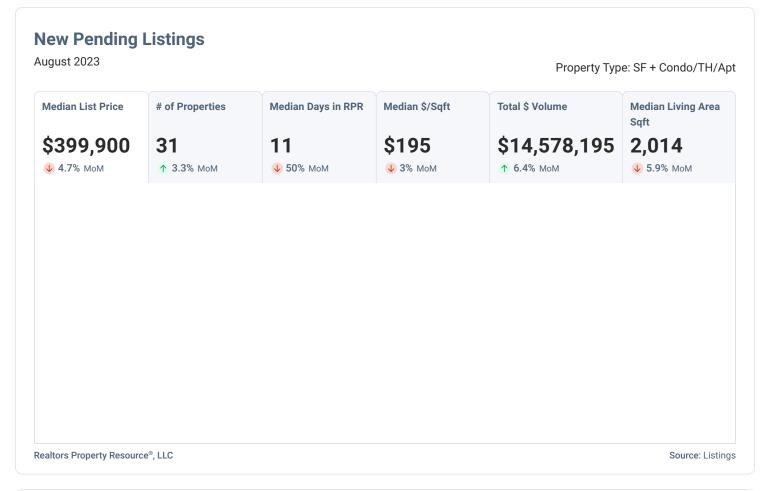
+9.3%

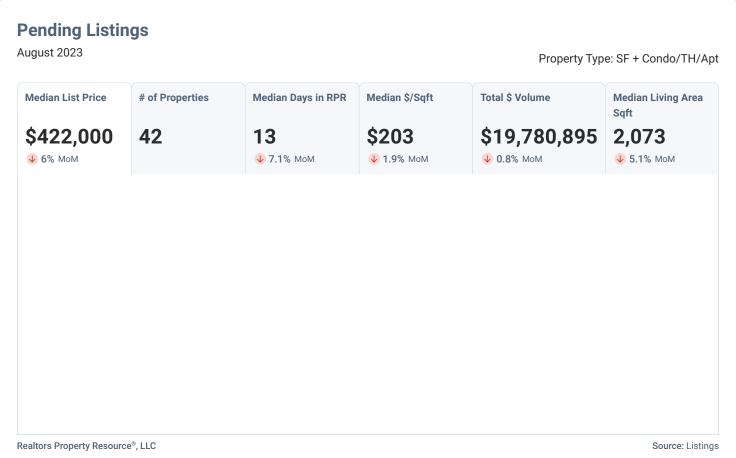
Realtors Property Resource®, LLC

Source: Public Records and Listings









### **Sold Listings**

August 2023

Property Type: SF + Condo/TH/Apt

Median Sold Price

# of Properties

↑ 106.3% MoM

Avg. List to Sale Price %

**↓ 1.7**% MoM

Median Days in RPR

Median \$/Sqft

Total \$ Volume

\$495,000

↑ 13.1% MoM

33

105.68%

14

**↓** 22.2% MoM

\$216

**↓ 1.8**% MoM

\$17,085,466

↑ 161.2% MoM

Realtors Property Resource®, LLC

Source: Listings

## **Months Supply of Inventory**

August 2023

**Months Supply of Inventory** 

0.79

**Last Month Change** 

-37.8%

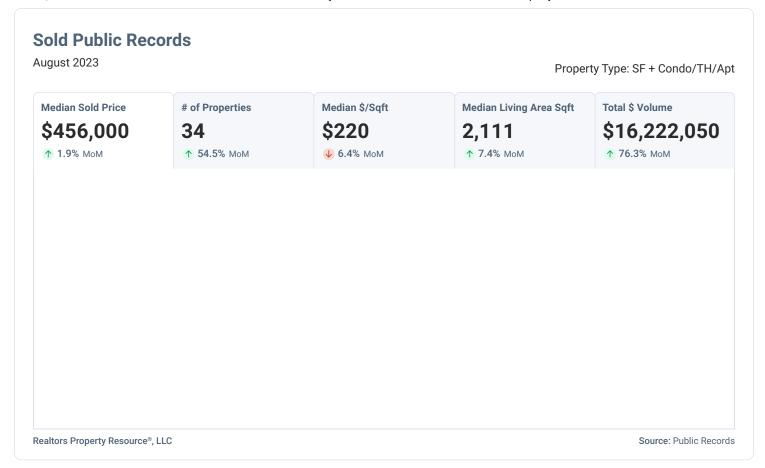
Property Type: SF + Condo/TH/Apt

12 Month Change

-11.2%

Realtors Property Resource®, LLC

Source: Listings





Copyright 2023 Realtors Property Resource® LLC. All Rights Reserved. Information is not guaranteed. Equal Housing Opportunity.



10/4/23