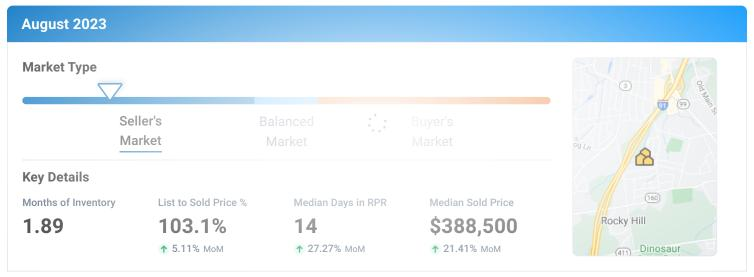
SMART Rocky Hill, Connecticut

Market Trends

Property Type: SF + Condo/TH/Apt



Realtors Property Resource®, LLC Source: Listings

Median Estimated Property Value

September 2023

Median Estimated Value

\$346,000

Last Month Change

+2.1%

12 Month Change

Property Type: SF + Condo/TH/Apt

+6.3%

Realtors Property Resource®, LLC

Source: Public Records and Listings

New Listings

August 2023

Property Type: SF + Condo/TH/Apt

Median List Price

\$352,449

↑ 10.2% MoM

of Properties

30

↑ 30.4% MoM

Median \$/Sqft

\$179

↓ 8.2% MoM

Total \$ Volume

\$12,799,199

↑ 32.9% MoM

Median Living Area Sqft

1,751

↑ 11.4% MoM

Realtors Property Resource®, LLC

Active Listings

August 2023

Median List Price

\$389,000

↑ 21.6% MoM

of Properties

↑ 11.8% MoM

19

Median Days in RPR

19

↑ 72.7% MoM

Median \$/Sqft

\$178

↓ 8.7% MoM

Total \$ Volume

\$12,072,599

↑ 50% MoM

Property Type: SF + Condo/TH/Apt

Source: Listings

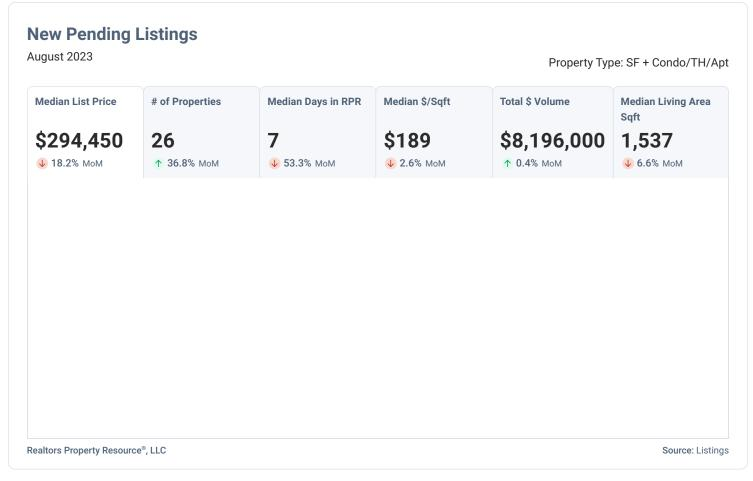
Median Living Area

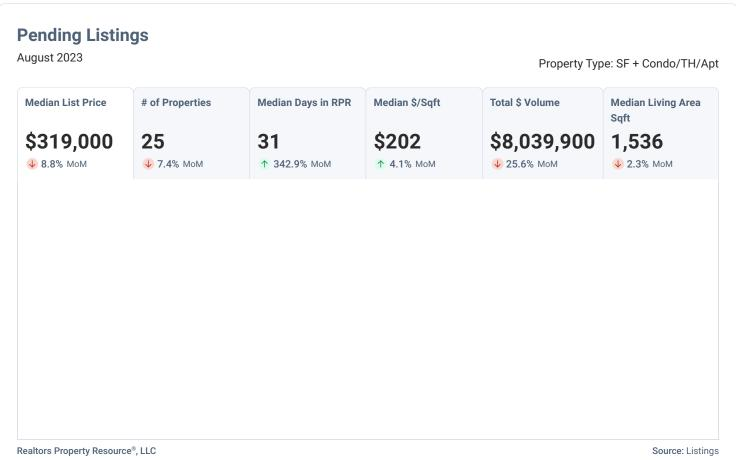
2,234

↑ 45.4% MoM

Realtors Property Resource®, LLC

Source: Listings





Sold Listings

August 2023

Property Type: SF + Condo/TH/Apt

Median Sold Price

of Properties

Avg. List to Sale

Median Days in RPR

Median \$/Sqft

Total \$ Volume

\$350,000 **↓ 17.6**% MoM

26

↑ 62.5% MoM

Price % 108.31%

↑ 2.4% MoM

6

↓ 50% MoM

\$212 ↑ 6.5% MoM \$9,422,960

↑ 20.7% MoM

Realtors Property Resource®, LLC

Source: Listings

Months Supply of Inventory

August 2023

Months Supply of Inventory

1.23

Last Month Change

+13.9%

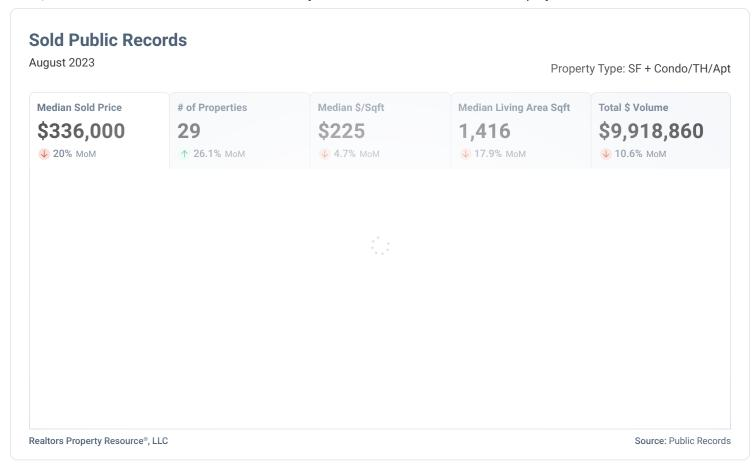
Property Type: SF + Condo/TH/Apt

12 Month Change

+1.7%

Realtors Property Resource®, LLC

Source: Listings





Copyright 2023 Realtors Property Resource® LLC. All Rights Reserved. Information is not guaranteed. Equal Housing Opportunity.



10/4/23