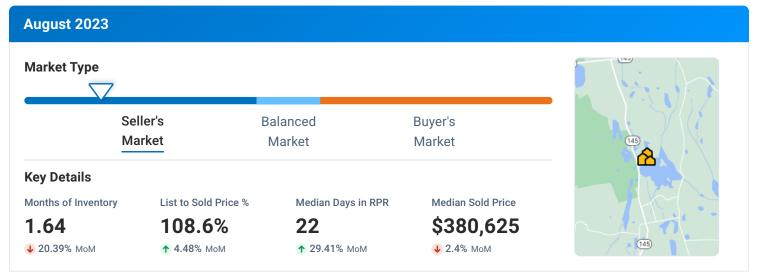
SMART | Middlesex County, Connecticut

Market Trends

Property Type: SF + Condo/TH/Apt



Realtors Property Resource®, LLC Source: Listings

Median Estimated Property Value

September 2023

Median Estimated Value

\$416,940

Last Month Change

+0.5%

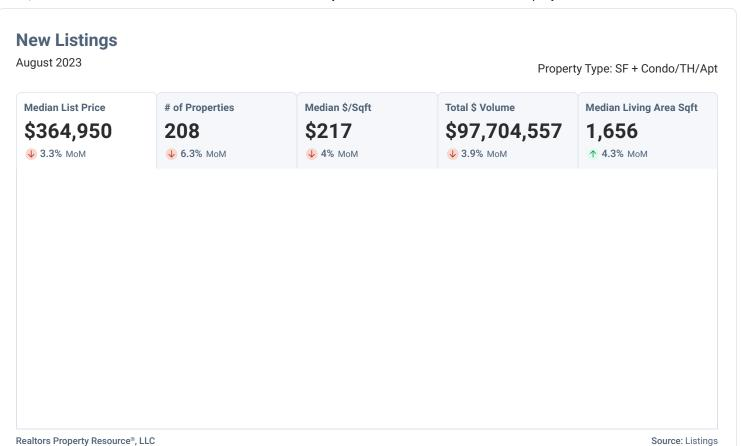
12 Month Change

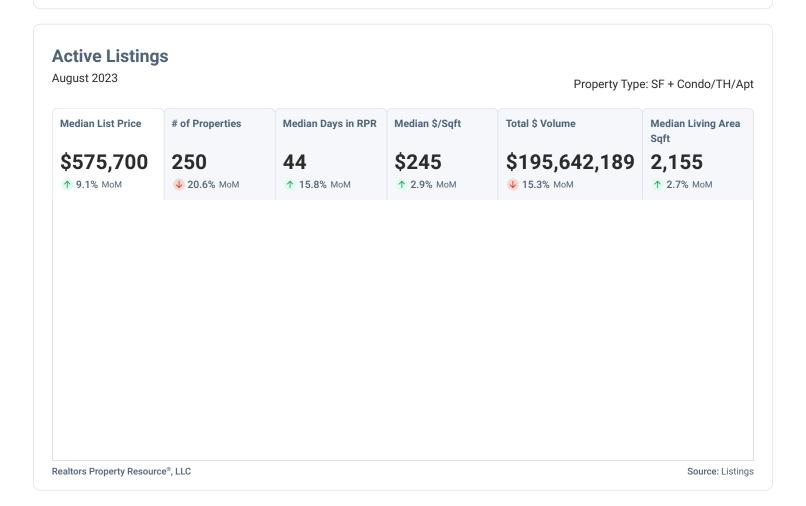
Property Type: SF + Condo/TH/Apt

+8.3%

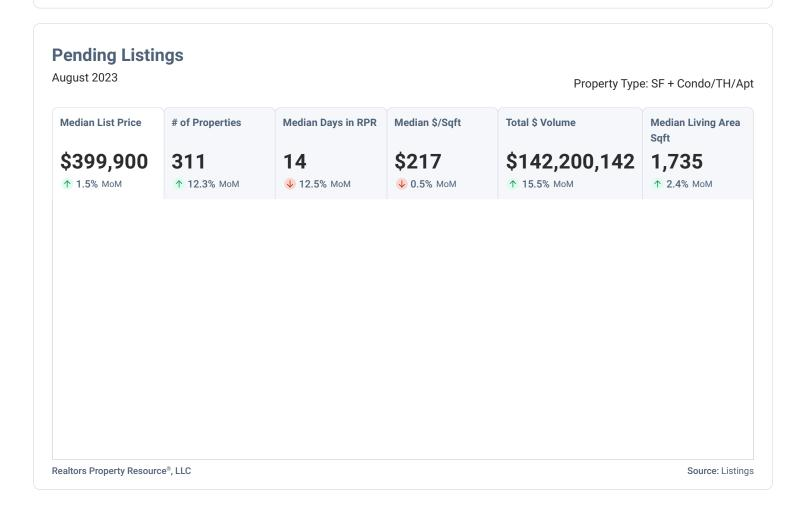
Realtors Property Resource®, LLC

Source: Public Records and Listings





New Pending Listings August 2023 Property Type: SF + Condo/TH/Apt **Median List Price Total \$ Volume** # of Properties **Median Days in RPR** Median \$/Sqft **Median Living Area** Sqft \$349,450 222 16 \$212 \$93,459,448 1,644 **↓ 4.3**% MoM **↓** 5.5% MoM **↓ 42.9**% MoM **↓ 2.8**% MoM **↓ 15.2**% MoM ↑ 3.5% MoM



Realtors Property Resource®, LLC

Source: Listings

Sold Listings

August 2023

Property Type: SF + Condo/TH/Apt

Median Sold Price

of Properties

↓ 5.8% MoM

Avg. List to Sale

↑ 4.5% MoM

Price %

Median Days in RPR

Median \$/Sqft

↓ 5.9% MoM

Total \$ Volume

\$380,625 • 2.4% MoM 178

108.59%

22

↑ **29.4**% MoM

\$223

\$79,392,774

↓ 14.8% MoM

Realtors Property Resource®, LLC

Source: Listings

Months Supply of Inventory

August 2023

Months Supply of Inventory

1.64

Last Month Change

-20.4%

Property Type: SF + Condo/TH/Apt

12 Month Change

-3.5%

Realtors Property Resource®, LLC

Source: Listings





Copyright 2023 Realtors Property Resource® LLC. All Rights Reserved. Information is not guaranteed. Equal Housing Opportunity.



10/4/23