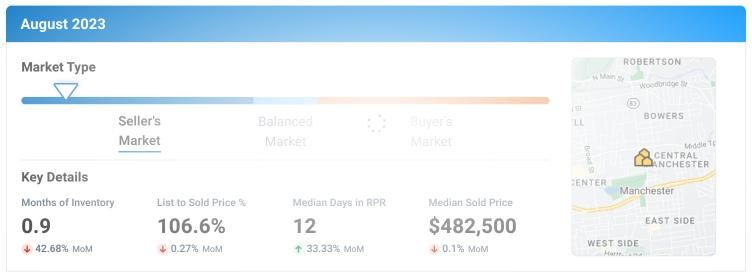
SMART Manchester, Connecticut

Market Trends

Property Type: SF + Condo/TH/Apt



Realtors Property Resource®, LLC Source: Listings

Median Estimated Property Value

September 2023

Median Estimated Value

\$280,480

Last Month Change

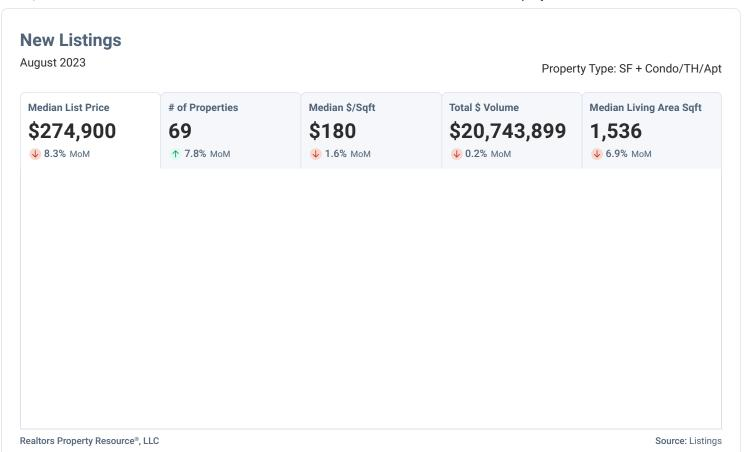
12 Month Change

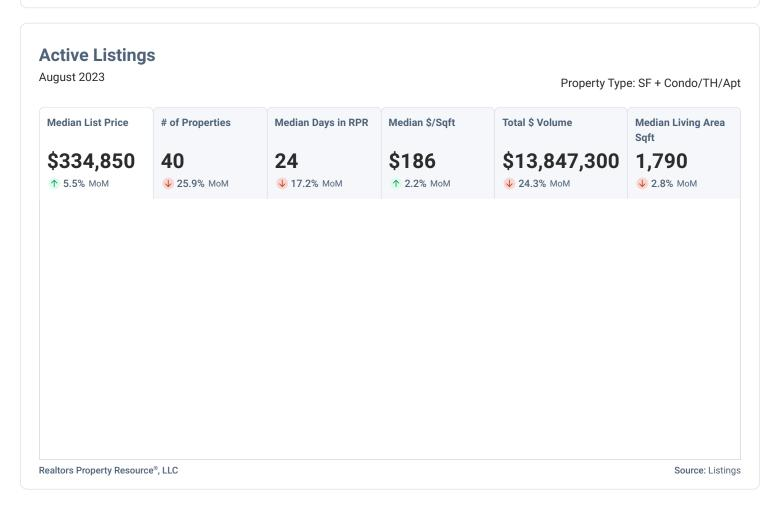
Property Type: SF + Condo/TH/Apt

+7.2%

Realtors Property Resource®, LLC

Source: Public Records and Listings





New Pending Listings

August 2023

Property Type: SF + Condo/TH/Apt

Median List Price

\$279,900

↑ 26.2% MoM

of Properties

Median Days in RPR

↓ 25% MoM

Median \$/Sqft

Total \$ Volume

Median Living Area

Sqft

1,551

↑ 1.9% MoM

↑ 3.7% MoM

↑ 0.6% MoM

\$178

↑ 28.5% MoM

\$22,769,760

Realtors Property Resource®, LLC

Source: Listings

Pending Listings

August 2023

Property Type: SF + Condo/TH/Apt

Median List Price

\$274,900

↑ 1.9% MoM

of Properties

Median Days in RPR

Median \$/Sqft

Total \$ Volume

Median Living Area Sqft

93

↑ 38.8% MoM

18

↑ 38.5% MoM

\$176

↓ 1.7% MoM

\$27,576,060

↑ 36.2% MoM

1,536

↑ 0.1% MoM

Realtors Property Resource®, LLC

Source: Listings

Sold Listings

August 2023

Property Type: SF + Condo/TH/Apt

Median Sold Price

of Properties

↑ 11.1% MoM

Avg. List to Sale

Median Days in RPR

Median \$/Sqft

↓ 11.5% MoM

Total \$ Volume

\$294,100

↑ 6.9% MoM

50

Price % 105.91%

↓ 2.8% MoM

13

↓ 7.1% MoM

\$184

\$15,459,177

↑ 18.2% MoM

Realtors Property Resource®, LLC

Months Supply of Inventory

August 2023

Months Supply of Inventory

0.87

Last Month Change

-26.3%

Property Type: SF + Condo/TH/Apt

Source: Listings

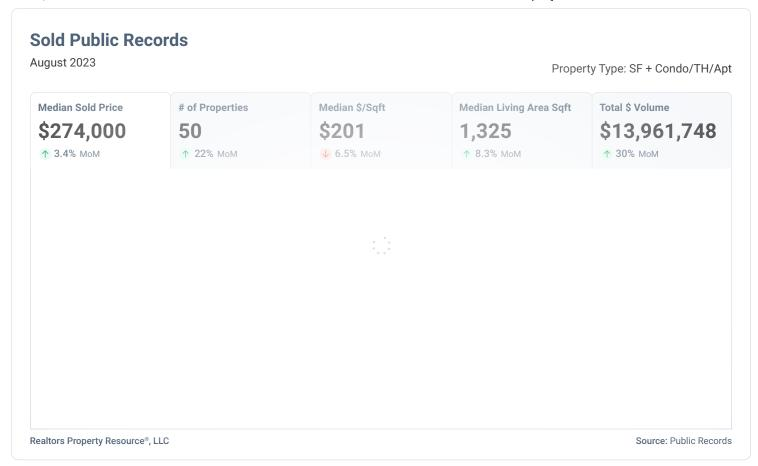
12 Month Change

-17.9%



Realtors Property Resource®, LLC

Source: Listings





Copyright 2023 Realtors Property Resource® LLC. All Rights Reserved. Information is not guaranteed. Equal Housing Opportunity.



10/4/23