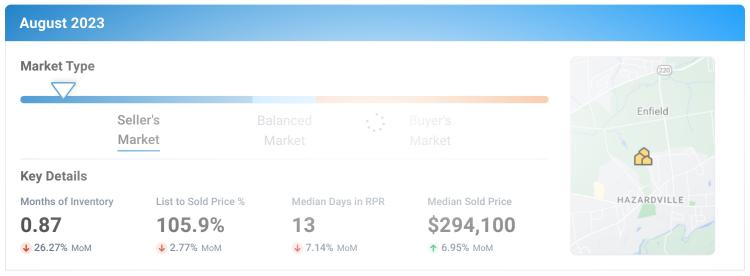
SMART Enfield, Connecticut

Market Trends

Property Type: SF + Condo/TH/Apt



Realtors Property Resource®, LLC Source: Listings

Median Estimated Property Value

September 2023

Median Estimated Value

\$281,330

Last Month Change

+0.7%

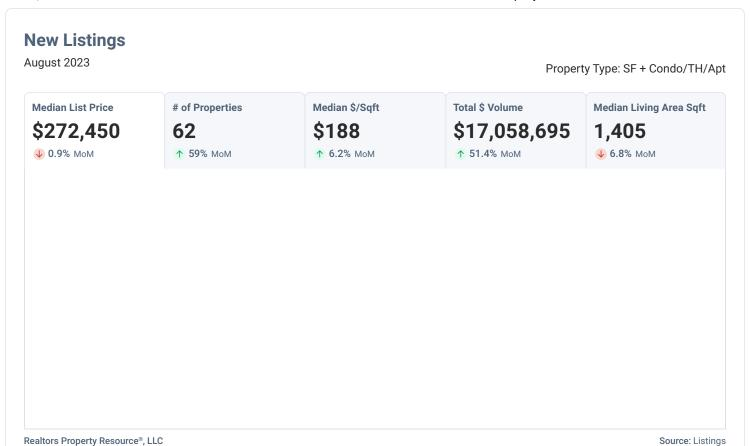
12 Month Change

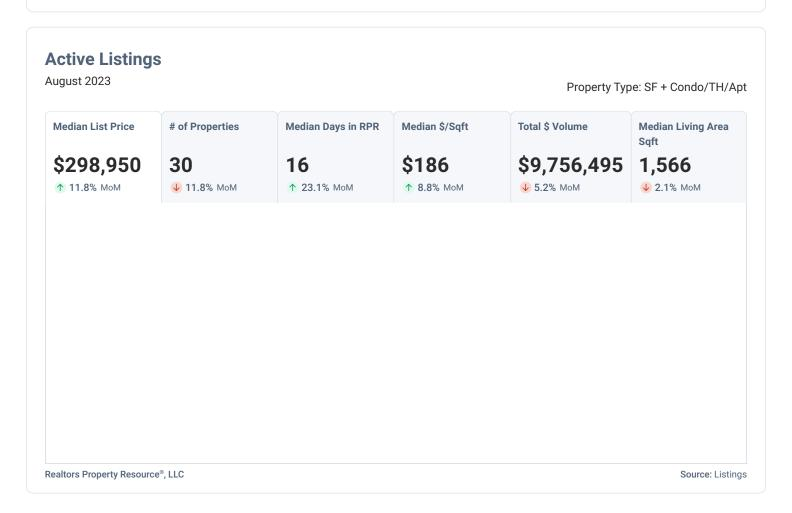
Property Type: SF + Condo/TH/Apt

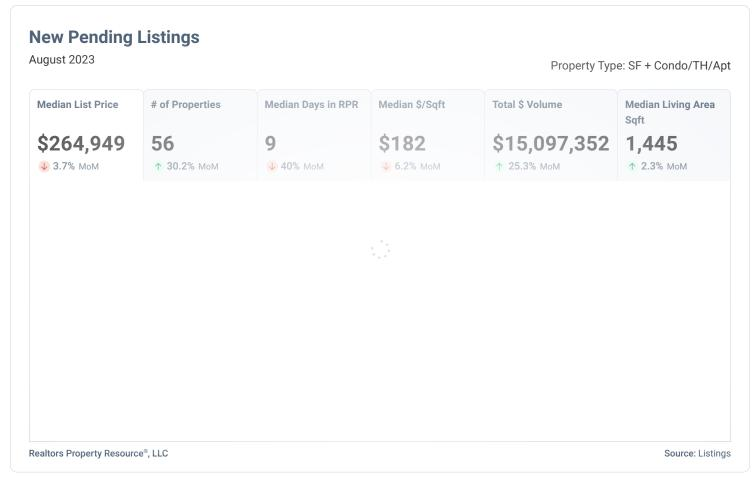
+4.9%

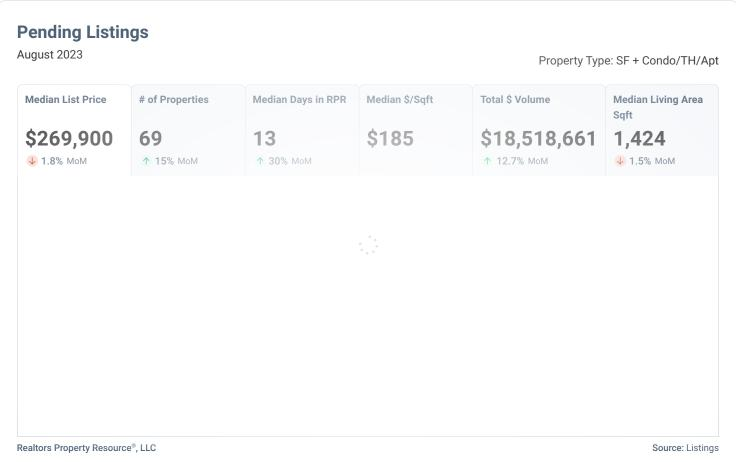
Realtors Property Resource®, LLC

Source: Public Records and Listings









Sold Listings August 2023

Property Type: SF + Condo/TH/Apt

Total \$ Volume

\$291,000 ↑ 5.8% MoM

Median Sold Price

43

of Properties

↑ **4.9**% MoM

Avg. List to Sale Price % 104.71%

↓ 2.6% MoM

Median Days in RPR

\$194 1.6% MoM

Median \$/Sqft

\$12,819,100

↑ 8.6% MoM

10

Realtors Property Resource®, LLC

Source: Listings

Months Supply of Inventory

August 2023

Months Supply of Inventory **0.73**

Last Month Change

-13.1%

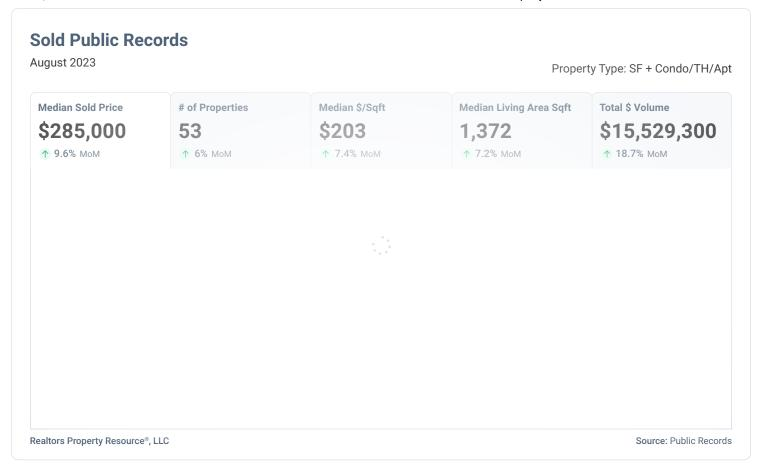
Property Type: SF + Condo/TH/Apt

12 Month Change
-18%



Realtors Property Resource®, LLC

Source: Listings





Copyright 2023 Realtors Property Resource® LLC. All Rights Reserved. Information is not guaranteed. Equal Housing Opportunity.



10/4/23