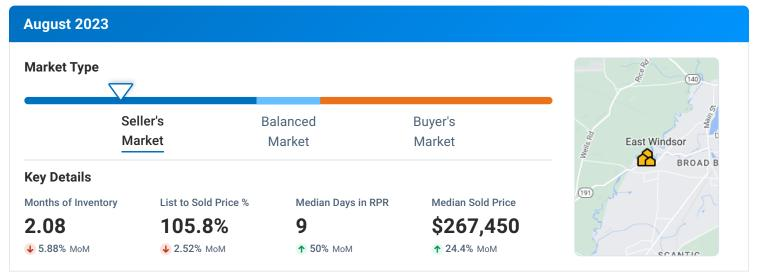
SMART East Windsor, Connecticut

Market Trends

Property Type: SF + Condo/TH/Apt



Realtors Property Resource®, LLC Source: Listings

Median Estimated Property Value

September 2023

Median Estimated Value

\$265,940

Last Month Change

-0.9%

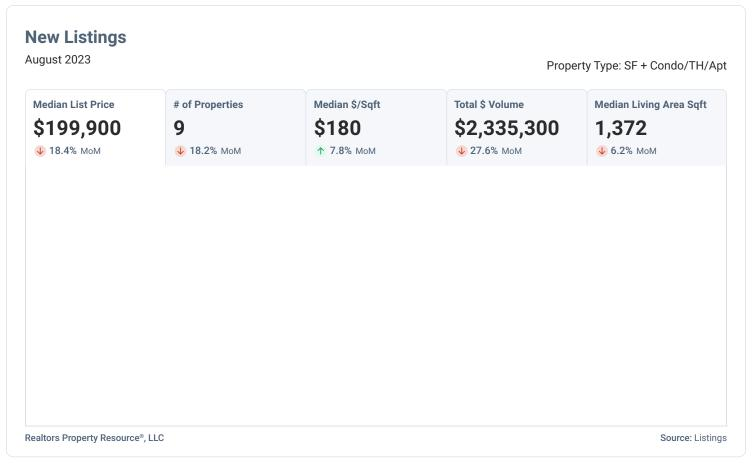
12 Month Change

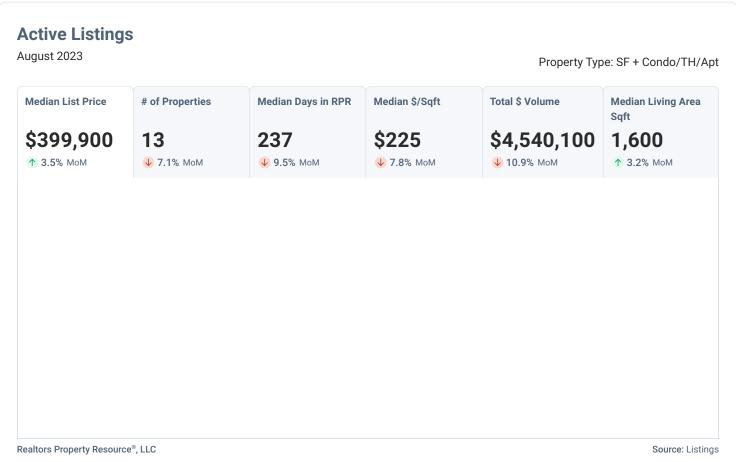
Property Type: SF + Condo/TH/Apt

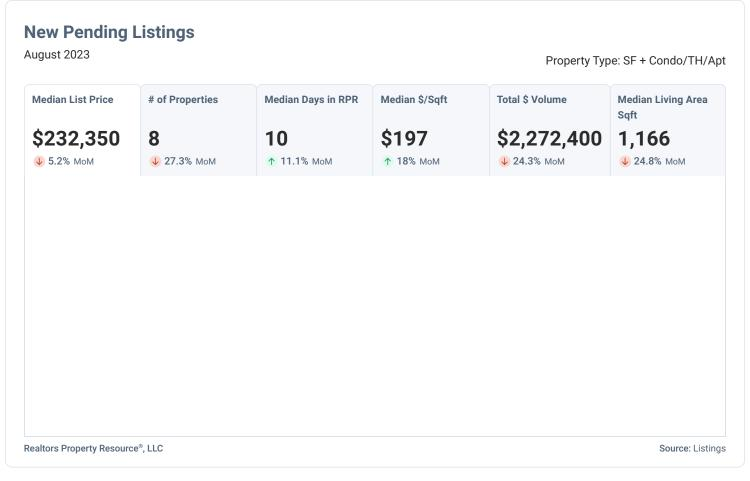
+9.9%

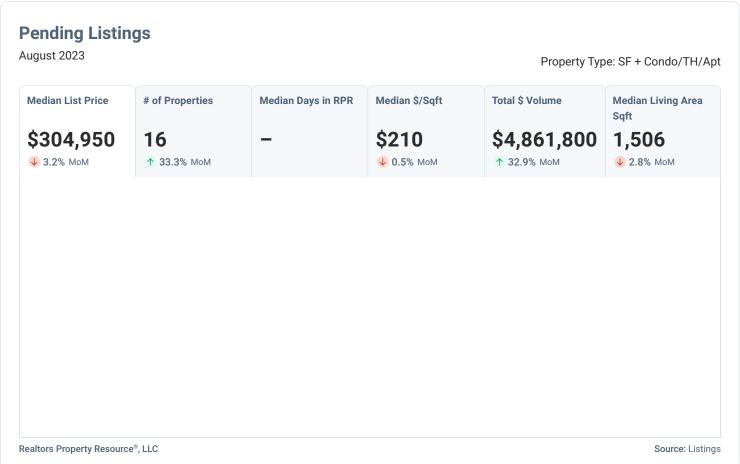
Realtors Property Resource®, LLC

Source: Public Records and Listings









Sold Listings

August 2023

Property Type: SF + Condo/TH/Apt

Median Sold Price

of Properties

Avg. List to Sale Price %

Median Days in RPR

Median \$/Sqft

Total \$ Volume

\$267,450

↑ 24.4% MoM

↓ 50% MoM

105.78%

↓ 2.5% MoM

↑ 50% MoM

\$206 ↑ 25.6% MoM

\$1,119,800

↓ 36.7% MoM

Realtors Property Resource®, LLC

Source: Listings

Months Supply of Inventory

August 2023

Months Supply of Inventory

2.08

Last Month Change

-5.9%

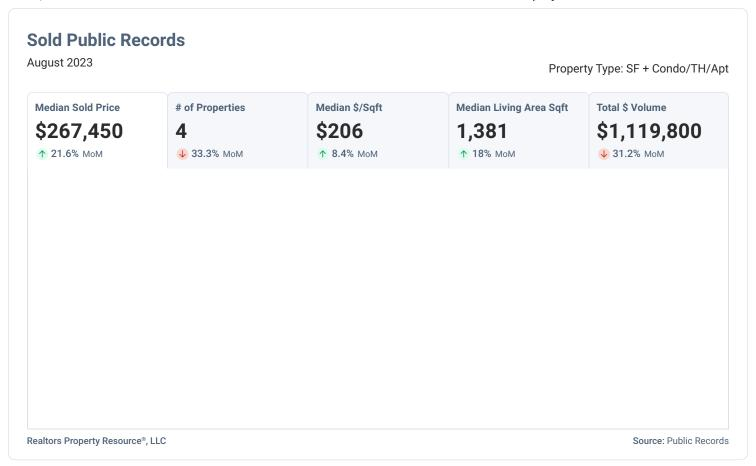
Property Type: SF + Condo/TH/Apt

12 Month Change

+29.2%

Realtors Property Resource®, LLC

Source: Listings





Copyright 2023 Realtors Property Resource® LLC. All Rights Reserved. Information is not guaranteed. Equal Housing Opportunity.



10/4/23