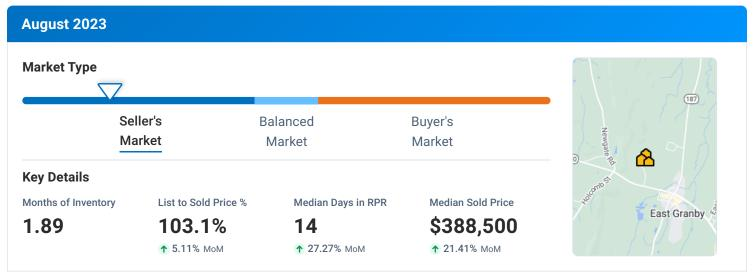
SMART East Granby, Connecticut

Market Trends

Property Type: SF + Condo/TH/Apt



Realtors Property Resource®, LLC Source: Listings

Median Estimated Property Value

September 2023

Median Estimated Value

\$383,060

Last Month Change

-1.1%

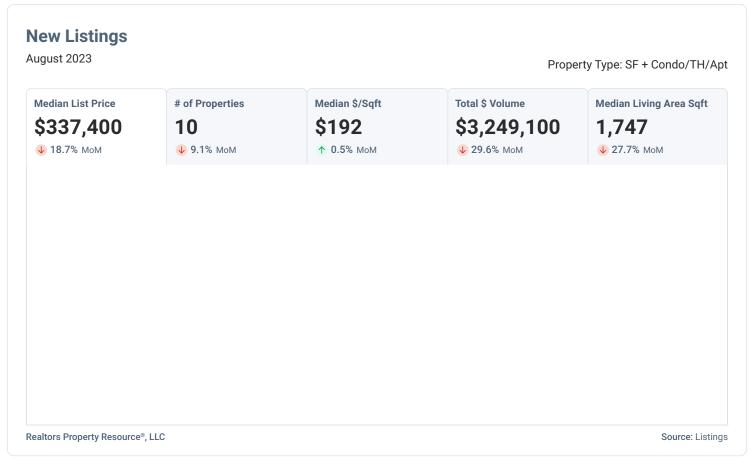
12 Month Change

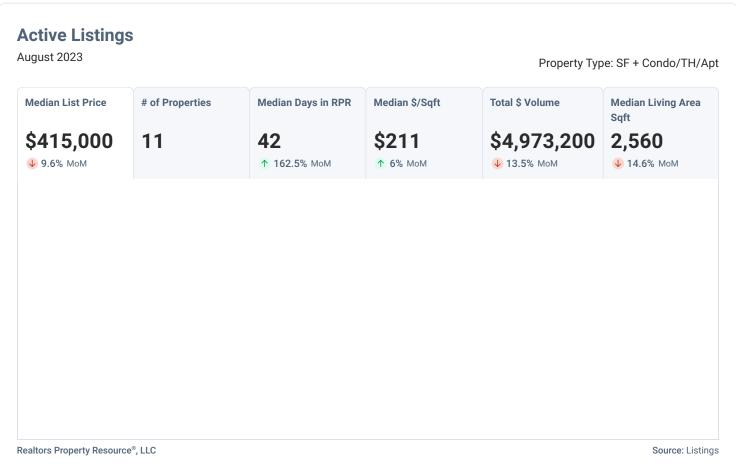
Property Type: SF + Condo/TH/Apt

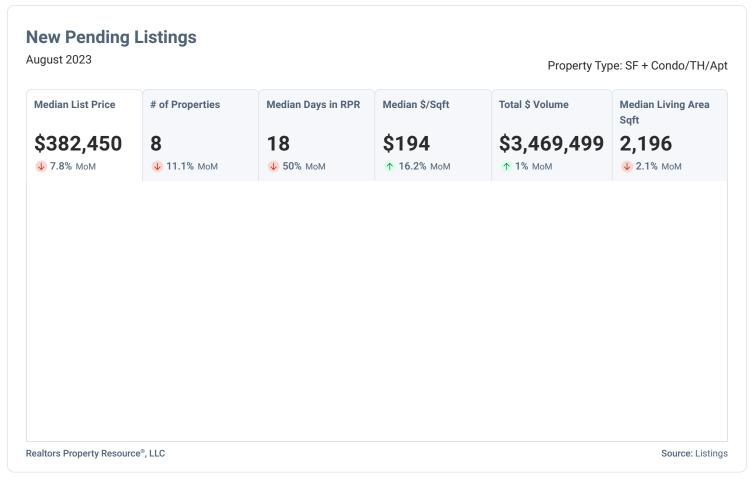
+6.7%

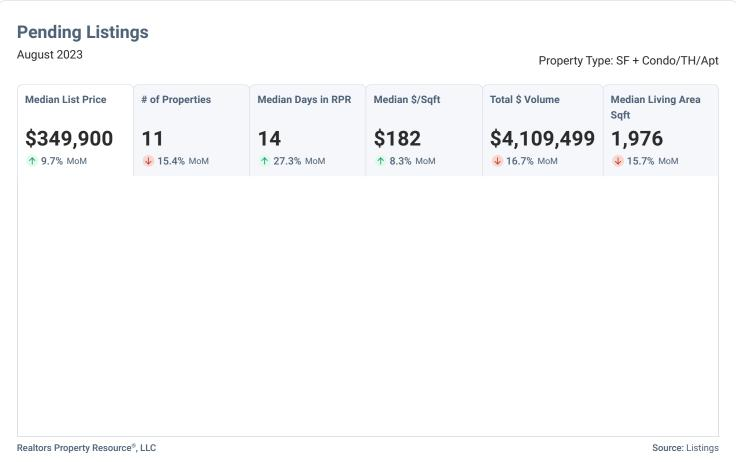
Realtors Property Resource®, LLC

Source: Public Records and Listings









Sold Listings

August 2023

Property Type: SF + Condo/TH/Apt

Median Sold Price

of Properties

Avg. List to Sale
Price %

Median Days in RPR

Median \$/Sqft

Total \$ Volume

\$388,500 1 21.4% MoM

12↑ 71.4% MoM

103.1%↑ 5.1% MoM

14

↑ 27.3% MoM

\$185 • 2.6% MoM \$5,038,400

↑ 132.7% MoM

Realtors Property Resource®, LLC

Source: Listings

Months Supply of Inventory

August 2023

Months Supply of Inventory

1.89

Last Month Change

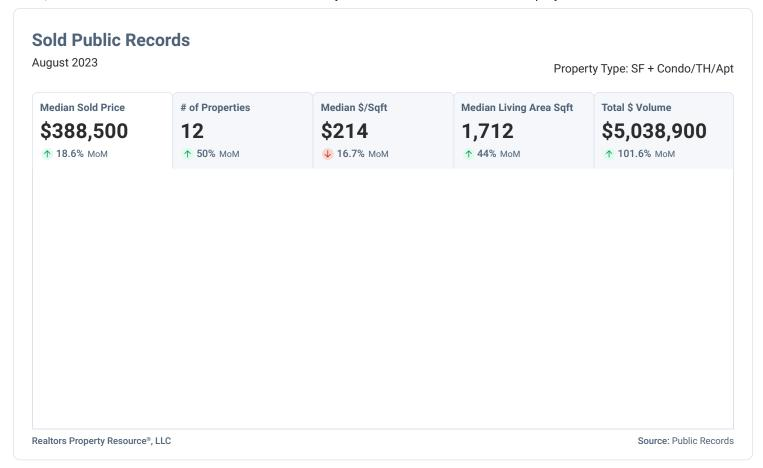
_

Property Type: SF + Condo/TH/Apt

12 Month Change +80%

Realtors Property Resource®, LLC

Source: Listings





Copyright 2023 Realtors Property Resource® LLC. All Rights Reserved. Information is not guaranteed. Equal Housing Opportunity.



10/4/23